

## **CSOP China 5-Year Treasury Bond ETF**



Stock Code: 83199/3199/9199



including the product features and risk factors. Past performance is not indicative of future performance and the ETF's NAV per unit may rise as well as fall. Investors should not only base on this marketing material alone to make investment decisions. Investors should note: The ETF is a "physical" exchange traded fund ("ETF") meaning it will hold actual PRC treasury bonds that are issued by the Ministry of Finance of the PRC (the "PRC Treasury

- Bonds") through CSOP Asset Management Limited (the Manager)'s status as a Renminbi qualified foreign institutional investor ("RQFII").
- Retail investors can only buy or sell units on SEHK. The trading price of the units on SEHK is subject to market forces and may trade at a substantial premium or discount to
- The ETF invests in PRC Treasury Bonds which are sovereign debt securities and such investments involve special risks. A PRC governmental entity's ability to repay principal and interest due in a timely manner may be affected by its cash flow situation, the extent of its foreign reserves, the availability of sufficient foreign exchange on the date a payment is due, the relative size of the debt service burden to the economy as a whole, the PRC governmental entity's policy towards the International Monetary Fund and the political constraints to which a PRC governmental entity may be subject.
- The exposure of the ETF is concentrated in the PRC and may be more volatile than funds adopting a more diversified strategy. The Index is concentrated in PRC Treasury Bonds and so the ETF may be adversely affected by the performance of those securities, may be subject to increased price volatility and may be more susceptible to adverse economic, market, political or regulatory event affecting the PRC generally.
- The ETF only holds a representative sample of securities that represents the profile of the Index and may invest in bonds not included in the Index. The number of Index constituents invested by the ETF depends on the fund size of the ETF. The bonds held by the ETF may also be over or underweight relative to those PRC Treasury Bonds in the Index. It is therefore possible that the ETF may be subject to larger tracking error than other traditional ETFs that fully replicates the Index, other factors such as fees and expenses, and inability to rebalance the ETF's holdings in response to changes to the Index may also cause tracking error.

  The Manager may, at its discretion, pay dividends out of capital or effectively pay dividends out of the capital. Payment of dividends out of capital or effectively out of the capital
- amounts to a return or withdrawal of part of an investor's original investment or from any capital gains attributable to that original investment and may result in an immediate reduction of the NAV per unit.

#### **Investment Objective**

The ETF aims to provide investment results that, before fees and expenses, closely correspond to the performance of the ChinaBond 5-year Treasury Bond Index.

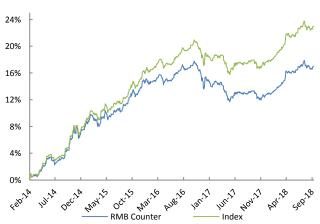
| Fund Information                |                                                          |
|---------------------------------|----------------------------------------------------------|
| Legal Structure                 | Hong Kong Unit Trust                                     |
| Manager                         | CSOP Asset Management Limited                            |
| Exchange Listing                | SEHK – Main Board                                        |
| Investment Strategy             | Representative Sampling Strategy                         |
| Fund Size                       | RMB 127.38 million                                       |
| Units Outstanding               | 1,240,000                                                |
| Base Currency                   | RMB                                                      |
| Share Class Currency            | RMB, HKD, USD                                            |
| Dividend Frequency <sup>4</sup> | Quarterly                                                |
| Custodian                       | The Hongkong and Shanghai Banking<br>Corporation Limited |
| PRC Custodian                   | HSBC Bank (China) Company Limited                        |
| Trustee and Registrar           | HSBC Institutional Trust Services (Asia)<br>Limited      |

| Cumul | lative | Perf | ormar | nce(% | <b>6)</b> <sup>1</sup> |  |
|-------|--------|------|-------|-------|------------------------|--|
|       |        |      |       |       |                        |  |

|                    | 1 Month | 6 Month | 1 Year | 3 Year | Since<br>Listing <sup>3</sup> |
|--------------------|---------|---------|--------|--------|-------------------------------|
| RMB                | -0.14   | 2.24    | 3.22   | 4.53   | 16.94                         |
| Index <sup>2</sup> | -0.04   | 2.75    | 4.28   | 8.83   | 22.94                         |

# Calendar Year Performance(%)1

|                    | <b>2014</b> <sup>3</sup> | 2015 | 2016 | 2017  | 2018YTD |
|--------------------|--------------------------|------|------|-------|---------|
| RMB                | 7.43                     | 6.87 | 0.50 | -2.20 | 3.63    |
| Index <sup>2</sup> | 7.85                     | 7.77 | 2.31 | -1.04 | 4.47    |



Source: Bloombera

#### **Share Class Information**

| Counter | Net Asset<br>Value | Listing Date | ISIN Code    | Exchange<br>Ticker | Bloomberg Code  | Trading Lot Size | Management Fee | Last Distribution <sup>5</sup> |
|---------|--------------------|--------------|--------------|--------------------|-----------------|------------------|----------------|--------------------------------|
| RMB     | 102.73             | 19-Feb-14    | HK0000182979 | 83199              | 83199 HK Equity | 20 units         | 0.49% p.a.     | RMB 0.9                        |
| HKD     | 116.78             | 19-Feb-14    | HK0000182987 | 3199               | 3199 HK Equity  | 20 units         | 0.49% p.a.     | RMB 0.9                        |
| USD     | 14.92              | 03-Apr-18    | HK0000406923 | 9199               | 9199 HK Equity  | 20 units         | 0.49% p.a.     | RMB 0.9                        |

- 1. NAV to NAV performance with dividend reinvested, calculated in RMB.
- 2. The Fund's underlying index is ChinaBond 5-Year Treasury Bond Index (Bloomberg Ticker: CWTBTRID Index); performance is calculated based on total return and calculated in RMB.
- 3. Calculated since the listing date of 19 February 2014.
- 4. The frequency of dividend distribution may change at the discretion of the Manager.
- 5. Ex-dividend Date: 26 July 2018.



# **CSOP China 5-Year Treasury Bond ETF**

**CSOP**ASSET MANAGEMENT

Stock Code: 83199/3199/9199

All information as of 30 September 2018

|                           | 1000       |                                                                                     |
|---------------------------|------------|-------------------------------------------------------------------------------------|
| Portfolio Characteristics |            | Participating Dealers                                                               |
| Average Yield-to-Maturity | 3.46%      | ABN AMRO Clearing Hong Kong Limited<br>China Merchants Securities (HK) Co., Limited |
| Weighted Average Maturity | 5 17 years | Goldman Sachs (Asia) Securities Limited                                             |

4.52 Merrill Lynch Far East Limited
Nomura International (Hong Kong) Limited
0.28 SG Securities (HK) Limited

KGI Asia Limited

Ton Ellaldinas

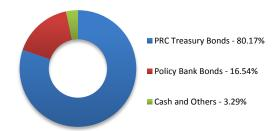
UBS Securities Hong Kong Limited

Yuanta Securities (Hong Kong) Company Limited

#### **Asset Allocation**

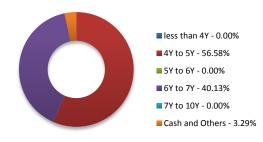
**Effective Duration** 

**Average Convexity** 



Source: Bloomberg

#### **Maturity Allocation**



Source: Bloombera

### **Market Makers (RMB Traded Units)**

KGI Asia Limited
Optiver Trading Hong Kong Limited

#### **Market Makers (HKD Traded Units)**

KGI Asia Limited Optiver Trading Hong Kong Limited

#### **Market Makers (USD Traded Units)**

Haitong International Securities Company Limited

| Top 5 Holdings     |          |
|--------------------|----------|
| Security Name      | % of NAV |
| CGB 3.77 03/08/25  | 24.27    |
| SDBC 4.69 03/23/23 | 16.54    |
| CGB 3.81 01/18/23  | 16.41    |
| CGB 3.61 06/07/25  | 15.85    |
| CGB 3.17 04/19/23  | 15.77    |
|                    |          |

CSOP China 5-Year Treasury Bond ETF (the "Sub-Fund") is not in any way sponsored, endorsed, sold or promoted by China Central Depository & Clearing Co., Ltd ("CCDC"). CCDC does not make any claim, prediction, warranty or representation whatsoever, expressly or impliedly, either as to (i) the results to be obtained from the use of the ChinaBond 5-year Treasury Bond Index (the "Index") (upon which the Sub-Fund is based), (ii) the figure at which the Index is said to stand at any particular time on any particular day or otherwise, and (iii) the suitability of the Index for the purpose to which it is being put in connection with the Sub-Fund. CCDC has not provided and will not provide any financial or investment advice or recommendation in relation to the Index to the Manager or to Unitholders. The Index is calculated by CCDC. CCDC will not be (a) liable (whether in negligence or otherwise) to any person for any error in the Index or (b) under any obligation to advise any person of any error therein. All rights in the Index vest in CCDC.

This material has not been reviewed by the Securities and Futures Commission. Issuer: CSOP Asset Management Limited