# BMO Asia USD Investment Grade Bond ETF

3141 HK Data as of December 31, 2018

**IMPORTANT:** BMO Asia USD Investment Grade Bond ETF is established under BMO ETF, an umbrella unit trust. Commissions, management fees and expenses all may be associated with this Sub-Fund. It may not be suitable for all investors should not invest based on this marketing material alone. Investors should exercise caution before investing and read the BMO ETF prospectus (available at www.bmo.hk/en) for further details, including product features and risk factors. ETFs are not guaranteed and past performance is not indicative of future performance. Investment involves risks. The value of investments and the income from them can go down as well as up as a result of stock market and currency movements, and investors may not get back the original amount invested.

- BMO Asia USD Investment Grade Bond ETF aims to provide investment results that, before fees and expenses, closely correspond to the performance of the Bloomberg Barclays Asia USD Investment Grade Bond Index. This Sub-Fund primarily invests in fixed rate USD-denominated government-related and corporate investment grade bonds of the Asia ex-Japan region. Such investments involve special risks including interest rate risk, over-the-counter market risk, issuer risk, sovereign debt risk and illiquidity of bonds close to maturity risk.
- Investing in emerging markets involves a greater risk of loss than investing in more developed markets due to, among other factors, greater political, tax, economic, foreign exchange, liquidity and regulatory risks.
- The units of this Sub-Fund may trade at a substantial premium or discount to their NAV.
- This Sub-Fund is subject to tracking error risks due to factors such as fees and expenses, the representative sampling strategy adopted by the manager and the liquidity of the underlying bonds.

#### **FUND DETAILS**

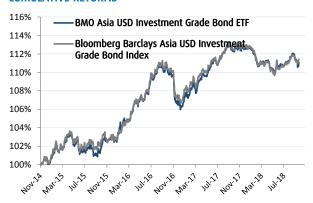
Manager	BMO Glob	al Asset Management (Asia) Limited
Trustee		Cititrust Limited
Listing Date		November 13, 2014
Exchange		Stock Exchange of Hong Kong
Index		Bloomberg Barclays Asia
		USD Investment Grade Bond Index
Bloomberg Ticker		3141.HK
Index Ticker		BAIGTRUU
ISIN		HK0000221389
Net Asset (HKI	0)	857,525,950
Trading Lot Siz	e	200
Ongoing Charg	es	0.35%
Trading Curren	су	HKD
Distribution Fro	equency	Quarterly

### **FUND CHARACTERISTICS**

Number of Securities	225
Weighted Average Yield to Maturity (%)	4.10
Weighted Average Duration (yrs)	4.88

**Note:** The Yield to Maturity (YTM) of a portfolio is the weighted average Yield to Maturity of underlying bonds in gross in the portfolio. Calculations of Yield to Maturity take into account the bond's current market price, par value, coupon interest rate and term to maturity. The figure is not the dividend yield received by the investors. A positive distribution yield does not imply a positive return.

## **CUMULATIVE RETURNS**



## **INVESTMENT OBJECTIVE**

The investment objective of the BMO Asia USD Investment Grade Bond ETF is to provide investment results that, before fees and expenses, closely correspond to the performance of the Bloomberg Barclays Asia USD Investment Grade Bond Index.

#### **BENEFITS FOR INVESTORS**

FIRST ETF offering Asia USD bond exposure in Hong Kong, offering investors:

- Exposure to high grade bonds in a cost effective manner while also generating regular income
- Access to a diversified fixed income portfolio comprising more than 200 Asian high quality bond issues
- Stability of the US dollar income
- · Low correlation with other asset classes means strong diversification benefits

#### **INDEX INFORMATION**

The Index is a market capitalisation weighted index which measures the performance of fixed rate USD denominated government-related and corporate investment grade bonds of the Asia ex-Japan region.

The bonds must have a minimum outstanding amount of USD350 million and be rated at or above Baa3/BBB-/BBB- using the middle rating of Moody's, S&P and Fitch to be included in the Index. The Index may also include non-rated bonds issued by investment grade issuers. The Index is subject to an issuer cap of 4%.

The Index was launched on May 22, 2014 and is denominated in USD. The Index is rebalanced monthly.

# PERFORMANCE (Cumulative Returns %)

	1 Month	3 Months	6 Months	1 Year	Since Inception*
Fund	1.52%	1.42%	1.77%	-0.04%	12.66%
Index	1.57%	1.47%	2.21%	0.13%	13.05%

## **CALENDAR YEAR RETURNS (%)**

	YTD^	2017	2016	2015	2014*
Fund	-0.04%	5.69%	4.10%	2.00%	0.43%
Index	0.13%	5.09%	4.46%	2.28%	0.55%

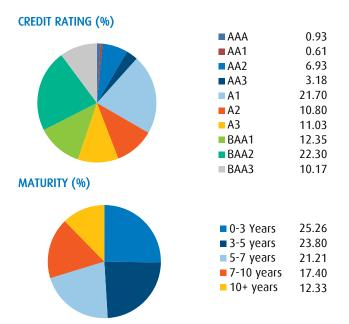
Note: The computation basis of the performance is based on the calendar year end, NAV-To-NAV, with dividend reinvested. These figures shown represent how much the fund increased or decreased in value during the calendar year. Performance data has been calculated in HKD, including ongoing charges.

^ Performance up to December 31, 2018 \* The Fund's inception date was November 7, 2014.

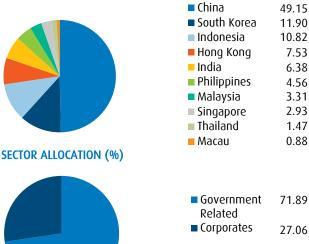


# BMO Asia USD Investment Grade Bond ETF

3141 HK Data as of December 31, 2018







# TOP 10 HOLDINGS (%)

101 10 110 20 11403 (70)	
ALIBABA GROUP BABA 3.6 11/28/24	1.18
CHINA CINDA FIN CCAMCL 5 5/8 05/14/24	1.15
PHILIPPINES(REP) PHILIP 6 3/8 10/23/34	1.14
CHINA CONST BANK CCB 3 7/8 05/13/25	1.09
CHINA OVERSEAS F CHIOLI 5.95 05/08/24	1.08
CNOOC FIN 2013 L CNOOC 3 05/09/23	1.06
EXP-IMP BK KOREA EIBKOR 4 3/8 09/15/21	1.03
SBSN INDO III INDOIS 4.55 03/29/26	1.00
SINOPEC GRP OVER SINOPE 2 1/2 04/28/20	0.99
INDONESIA (REP) INDON 6 5/8 02/17/37	0.95

# **PARTICIPATING DEALERS**

ABN AMRO Clearing Hong Kong Limited BNP Paribas Securities Services China Merchants Securities (HK) Co., Limited Goldman Sachs (Asia) Securities Limited Haitong International Securities Company Limited Macquarie Bank Limited SG Securities (HK) Limited

# **MARKET MAKERS**

Flow Traders Hong Kong Limited

Excellence gets rewarded			
Best Smart Beta Strategy	Asia Asset Management 2018 Best of the Best Awards		
ETF Provider of the Year	BENCHMARK Fund of the Year Awards 2017 Hong Kong		
House Award, Most Innovative ETF	BENCHMARK Fund of the Year Awards 2017 Hong Kong		
Most Innovative ETF Provider (Best-in-Class)	BENCHMARK Fund of the Year Awards 2016 Hong Kong		
ETF Manager of the Year, Hong Kong	Asia Asset Management 2016 Best of the Best Awards		
Best ETF Provider for Hong Kong	The Asset Triple A ETF Awards 2016		
Best ETF Provider 2016 - Asia	Wealth & Finance 2016 Fund Awards		
Best ETF Provider, Hong Kong – Rising Star	The Asset Triple A ETF Awards 2015		



+852 3716-0990



bmogamasiainfo@bmo.com



www.bmo.hk/en

## Disclaimer:

Nothing in this document is, or is intended to be, an offer, advice, or a solicitation to buy or sell any investments, and this document is directed only at persons in those jurisdictions where access to and use of such information is lawful. It is the responsibility of each investor to be aware of and to observe all applicable laws and regulations of any relevant jurisdiction. Investors should seek the advice of professionals, as appropriate, regarding any particular investment. This document is issued by BMO Global Asset Management (Asia) Limited, which is authorised and regulated in Hong Kong by the Securities and Futures Commission (the SFC). This document has not been reviewed by the SFC.

