

# iShares MSCI Emerging Asia Index ETF As of 30/04/2018



IMPORTANT: Investment involves risk, including the loss of principal. Investors are advised to consider their own investment objectives and circumstances in determining the suitability of an investment in the iShares MSCI Emerging Asia Index ETF (the "Index Fund"). Investors should refer to the Index Fund prospectus for further details, including the product features and risk factors. Investors should not only base on this marketing material alone to make investment decisions. Investors should note:

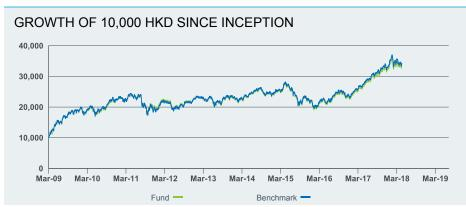
- The Index Fund aims to provide investment results that, before fees and expenses, closely correspond to the performance of its underlying index. The index relates to the Asia ex-Japan regional equity markets and/or Asian emerging markets.
- Generally, investments in emerging markets are subject to a greater risk of loss than investments in a developed market due to greater political, economic, foreign exchange, liquidity and regulatory risks, etc.
- •The Manager may at its discretion pay dividends out of the capital of the Index Fund. Payment of dividends out of capital amounts to a return or withdrawal of part of an investor's original investment or from any capital gains attributable to that original investment. Any distributions involving payment of dividends out of the Index Fund's capital may result in an immediate reduction of the Net Asset Value per Unit.
- The units of the Index Fund are traded on the SEHK. Their prices on the SEHK are subject to market forces and may trade at a substantial premium/discount to the NAV

#### INVESTMENT OBJECTIVE

The iShares MSCI Emerging Asia Index ETF seeks to track the investment results of an index composed of large- and mid-capitalization Asian Emerging Markets equities.

#### WHY 2802?

- 1 Physical exposure to large and mid-cap companies in emerging markets across Asia
- 2 Access majority of the markets in the emerging Asian region
- 3 Use to customize an emerging markets equity allocation by expressing a regional view



The chart shows change of investment amount based on a hypothetical investment in the Fund.

### ANNUALIZED PERFORMANCE (% HKD)

	1 Year	3 Year	5 Year	10 Year	Since Inception
Fund	25.32%	7.03%	7.88%	N/A	14.13%
Benchmark	25.61%	7.48%	8.33%	N/A	14.44%

## CALENDAR YEAR PERFORMANCE (% HKD)

Fund 43.74% 5.61% -10.66% 5.12%	2013	2013	2014	2015	2016	2017	
	.53%	0.53%	5.12%	-10.66%	5.61%	43.74%	Fund
Benchmark 44.02% 6.18% -9.85% 4.91%	.02%	2.02%	4.91%	-9.85%	6.18%	44.02%	Benchmark

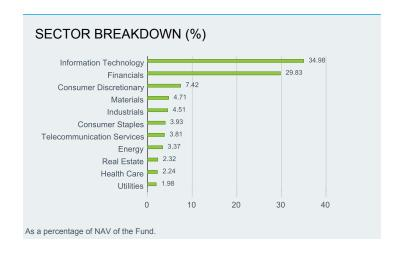
#### **FUND DETAILS**

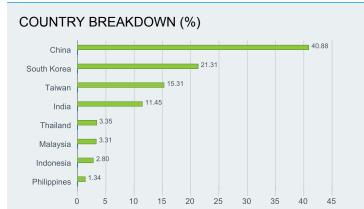
**Asset Class** Equity Inception Date 12/03/2009 Benchmark MSCI Emerging Markets Asia Index Number of Holdings 394 182,887,573 HKD Net Assets Management Fee 0.59% Units Outstanding 3 200 000 Domicile Hong Kong **Base Currency** HKD Bloomberg Benchmark **NDUEEGFA** Ticker

# TOP 10 HOLDINGS (%)

( )		
ISHARES S&P BSE SENSEX INDIA INDEX	11.45	
TENCENT HOLDINGS LTD	7.09	
SAMSUNG ELECTRONICS LTD	5.97	
ALIBABA GROUP HOLDING ADR		
REPRESEN	5.18	
TAIWAN SEMICONDUCTOR		
MANUFACTURING	4.83	
CHINA CONSTRUCTION BANK CORP H	2.21	
BAIDU ADR REPTG INC CLASS A	1.75	
INDUSTRIAL AND COMMERCIAL BANK OF	1.69	
CHINA MOBILE LTD	1.53	
PING AN INSURANCE (GROUP) CO OF CH	1.30	
Total	43.00	
Holdings are subject to change.		

Performance is calculated based on NAV-to-NAV with dividend reinvested. Performance is calculated in the base currency of the Index Fund, including ongoing charges and taxes, and excluding your trading costs on SEHK. Investment involves risk, including the loss of principal. Past performance does not represent future





Geographic exposure relates principally to the domicile of the issuers of the securities held in the product, added together and then expressed as a percentage of the product's total holdings. However, in some instances it can reflect the country where the issuer of the securities carries out much of their business. Due to rounding, the total may not be equal to 100%.

# TRADING INFORMATION Exchange Hong Kong Stock Exchange Board Lots 200 Trading Currency HKD Stock Code 2802 Bloomberg Ticker 2802 HK ISIN HK0000051851

B5ZNR07

Disclaimer Unless otherwise specified, all information as of the month end. Sources: BlackRock and MSCI Barra. The above iShares Funds data is for information only. Investment involves risk, including possible loss of principal. Investment in emerging market countries may involve heightened risks such as increased volatility and lower trading volume, and may be subject to a greater risk of loss than investment in a developed country. Before deciding to invest, investors should read the Prospectus and Key Fact Statements for details, including the risk factors. Performance is calculated on NAV to NAV basis, inclusive of all transaction fees and assumes dividend reinvestment. The investment returns are denominated in base currency, which may be a foreign currency. If so, US/HK dollar-based investors are therefore exposed to fluctuations in the US/HK dollar/foreign currency exchange rate. Rates of exchange may cause the value of investments to go up or down. Investors may not get back the amount they invest. Individual stock prices/performance do not represent the return of the Fund. Investment return and principal value of an investment will fluctuate so that an investor's shares, when sold or redeemed, may be worth more or less than the original cost. Index returns are for illustrative purposes only and do not represent actual iShares Funds or iShares Trusts performance. Index performance returns do not reflect any management fees, transaction costs or expenses. Indexes are unmanaged and one cannot invest directly in an index. Past performance does not guarantee future results.

SEDOL

Index disclaimer MSCI and the MSCI Index names are service mark(s) of MSCI Inc. ("MSCI") or its affiliates and have been licensed for certain purposes by BlackRock. The Fund is not sponsored, endorsed, sold or promoted by MSCI. Nor does MSCI make any representation or warranty, express or implied, regarding the index(es) or the advisability of investing in any fund. iShares Funds are not sponsored, endorsed, sold or promoted by MSCI. Nor does this company make any representation regarding the advisability of investing in iShares Funds.

Issued by BlackRock Asset Management North Asia Limited. This material and the website have not been reviewed by the Securities and Futures Commission of Hong Kong. BlackRock is a registered trademark of BlackRock, Inc. ©2018 BlackRock, Inc. All rights reserved. iShares® and BlackRock® are registered trademarks of BlackRock, Inc., or its subsidiaries in the United States and elsewhere. All other trademarks, servicemarks or registered trademarks are the property of their respective owners.

