# HANG SENG H-SHARE INDEX ETF

August 2017

(SEHK STOCK CODE: 2828 - HKD Counter/82828 - RMB Counter)

www.hangsenginvestment.com

#### IMPORTANT RISK WARNINGS / FUND INFORMATION FOR HONG KONG INVESTORS

- Hang Seng H-Share Index ETF (the "H-Share ETF") is an index-tracking fund which aims to match, before expenses, as closely as practicable the performance of the Hang Seng China Enterprises Index (the "H-Share Index"). The H-Share ETF invests primarily in the constituent stocks of the H-Share Index.

  The H-Share ETF is different from a typical unit trust as it is listed on The Stock Exchange of Hong Kong Limited, and like other listed stocks, carry similar risks such as liquidity risk and risk of trading suspension. The market price per Unit could be significantly higher or lower than its Net Asset Value per Unit due to market demand and supply, liquidity and scale of trading spread in the secondary market and will fluctuate during the trading day.

  The H-Share ETF is subject to tracking error risks, risks associated with passive investments and risks of concentration of investments in a single market/several constituent stocks of the H-Share

- The H-Share ETF is also subject to dual counter risks, RMB trading and settlement risks, RMB currency and foreign exchange risks and reliance on market maker risks.

  The Manager may, at its discretion, pay dividend out of capital. The Manager may also, at its discretion, pay dividend out of gross income while all or part of the fees and expenses of the H-Share ETF are charged to/paid out of the capital of the H-Share ETF, resulting in an increase in distributable income for the payment of dividends by the H-Share ETF and therefore, the H-Share ETF may effectively pay dividend out of capital. Payment of dividends out of capital or effectively out of capital are return or withdrawal of part of an investor's original investment or from any results in an immediate reduction of the Net Asset Value per Unit of the H-Share ETF.

  Investment involves risks and investors may lose substantial part of their investment in the H-Share ETF.
- Investors should not only base on this factsheet alone to make investment decisions, but should read the H-Share ETF's offering documents (including the full text of the risk factors stated therein)

### INVESTMENT OBJECTIVE

H-Share ETF is an index-tracking fund that seeks to provide investment returns for investors that match the performance of the H-Share Index as closely as practicable.

### **FACTS**

Exchange Listing	The Stock Exchange of Hong Kong – Main Board	
Establishment Date	19 November 2003	
Stock Code	2828 – HKD Counter	
	82828 – RMB Counter	
Tracked Index	Hang Seng China Enterprises Index	
Trading Board Lot Size	200 Units – HKD Counter	
	200 Units – RMB Counter	
Trading Currency	HKD – HKD Counter	
	RMB – RMB Counter	
Base Currency	HKD	
Short Sell	Allowed (uptick rule exempted)	
Dividend Payout	Comi annually (if any) (1)	
Frequency	Semi-annually (if any) (1)	
Web Site	www.hangsenginvestment.com	
Manager	Hang Seng Investment Management Limited	
Trustee	HSBC Provident Fund Trustee (Hong Kong) Limited	
In-kind Creation or	Minimum 100,000 Units (or multiples thereof)	
Redemption	through Participating Dealers Only	

(1) With effect from 29 May 2017, the Manager intends to make declaration of distribution in June and ptember (instead of June and November) of each year.

## **KEY FIGURES**

Market Closing Price	HKD 111.00 per Unit – HKD Counter			
	RMB 95.50 per Unit – RMB Counter			
Net Asset Value (NAV)	HKD 111.08 per Unit			
Total Asset Value	HKD 39,456.25 Million			
Issued Units	355,194,872			
Average Daily Turnover	HKD 1,360.83 Million – HKD Counter			
(Jul 17)	RMB 0.28 Million – RMB Counter			
Number of Stocks held	40			
Current Management Fee	0.55% p.a.			
	0.050% per annum on the first HKD15 billion			
Current Trustee Fee	of the Net Asset Value;			
	0.045% per annum on the next HKD15 billion			
	of the Net Asset Value;			
	0.030% per annum on the next HKD15 billion			
	of the Net Asset Value; and			
	0.025% per annum on the Net Asset Value in			
	excess of HKD45 billion.			

### **TOP HOLDINGS**

Ping An Insurance	10.27%
Industrial and Commercial Bank of China	9.82%
China Construction Bank	9.47%
Bank of China	9.42%
China Life Insurance	6.26%
China Petroleum & Chemical	5.14%
PetroChina	3.61%
China Merchants Bank	3.41%
Agricultural Bank of China	3.24%
China Pacific Insurance	2.77%

### **PERFORMANCE**

Performance in Price Return *						
	3 Mths	6 Mths	1 Yr	3 Yrs	5 Yrs	L-T-D
H-Share ETF - HKD Counter	8.01%	12.41%	21.61%	-2.25%	13.10%	203.49%
Hang Seng China Enterprises Index	5.95%	10.44%	20.86%	-2.72%	11.92%	195.84%
	Y-T-D	2016	2015	2014	2013	2012
H-Share ETF - HKD Counter	17.23%	-2.71%	-19.35%	11.07%	-5.04%	15.10%
Hang Seng China Enterprises Index	15 25%	-2 75%	-19 39%	10.80%	-5 42%	15 09%

#### Performance in Total Return \*

	3 Mths	6 Mths	1 Yr	3 Yrs	5 Yrs	L-T-D
H-Share ETF - HKD Counter	9.08%	13.52%	24.01%	5.95%	28.93%	298.38%
Hang Seng China Enterprises Index	9.46%	14.11%	25.12%	7.69%	33.61%	339.84%
	Y-T-D	2016	2015	2014	2013	2012
H-Share ETF - HKD Counter	18.40%	0.22%	-17.00%	13.99%	-2.67%	18.04%
Hang Seng China Enterprises Index	19.08%	1.06%	-17.14%	15.06%	-1.86%	19.30%

- H-Share ETF: Unit price-to-Unit price return, with no dividend reinvested, (Source: Unit Prices are provided by HSBC Provident Fund Trustee (Hong Kong) Limited. The performance information of the H-Share ETF is provided by the Manager.) The performance information presented is for reference only. Index: Price return with no dividend reinvested. Source: Hang Seng Indexes Company Limited.
- H-Share ETF: Unit price-to-Unit price return, total return with dividend (if any) reinvested. (Source: Unit Prices are provided by HSBC Provident Fund Trustee (Hong Kong) Limited. The performance information of the H-Share ETF is provided by the Manager.) Please note that the Units of the H-Share ETF currently available are income units only. The performance information presented is calculated based on the assumption that there were no distributions to Unitholders, and is for reference only. Index: Total return with dividend reinvested, net of PRC withholding tax. Source: Hang Seng Indexes Company Limited

## **DIVIDEND HISTORY**

Start Date to 12 Dec 2014 (total 22 distributions)		HKD 19.90 aggregated dividend per unit
Ex. Dividend Date	26 Jun 2015	HKD1.80 per unit
	10 Dec 2015	HKD1.30 per unit
	24 Jun 2016	HKD1.80 per unit
	13 Dec 2016	HKD0.90 per unit
	19 Jun 2017	HKD1.10 per unit

(Source: HSBC Provident Fund Trustee (Hong Kong) Limited. All information as at 31 Jul 2017)

Please read the disclaimer in relation to the H-Share Index in the H-Share ETFs Hong Kong Offering Document. The H-Share ETF has been authorized by the Securities and Futures Commission in Hong Kong ("SFC"). (SFC authorisation is not a recommendation or endorsement of the H-Share ETF nor does it guarantee the commercial merits of the H-Share ETF or its performance. It does not mean the H-Share ETF is suitable for all investors nor is it an endorsement of its suitability for any particular investor or class of investors.) Certain information contained in this factsheet is obtained and prepared from sources which Hang Senal Investment Limited ("HSIM") reasonably believes to be reliable. For information sourced externally (as disclosed), HSIMI has reasonable belief that such information is accurate and complete. This factsheet is for your information and reference only, and does not constitute any offer, solicitation or recommendation to buy or sell Units in the H-Share ETF. Investors should note that investment involves risks and not all investment risks are predictable. Proise of fund units may go up as well as down and past performance information presented is not indicative of future performance. Before making any investment decisions, investors should read the Hong Kong Offering Document of the H-Share ETF in detail and obtain appropriate professional advice where necessary. This factsheet has not been reviewed by the SFC.

# HANG SENG H-SHARE INDEX ETF

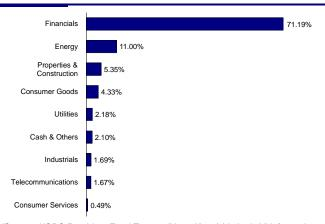
(SEHK STOCK CODE: 2828 - HKD Counter/82828 - RMB Counter)

August 2017

SANS SHARE TEN 2828

www.hangsenginvestment.com

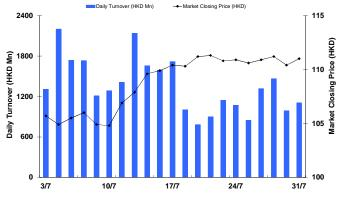
### ASSET ALLOCATION



(Source: HSBC Provident Fund Trustee (Hong Kong) Limited. All information as at 31 Jul 2017)

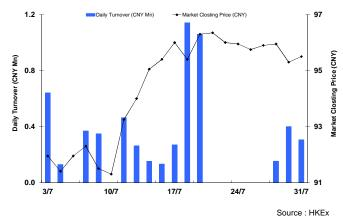
### DAILY TURNOVER & MARKET CLOSING PRICE

### **HKD Counter**



Source : HKEx

## **RMB Counter**



Source : HKEX

### LIST OF PARTICIPATING DEALERS \*

ABN AMRO Clearing Hong Kong Limited	HSBC Broking Securities (Hong Kong) Limited
BNP Paribas Securities Services	Macquarie Bank Limited
BOCI Securities Limited	Merrill Lynch Far East Limited
China Merchants Securities (HK) Co., Ltd.	Morgan Stanley Hong Kong Securities Limited
Credit Suisse Securities (Hong Kong) Limited	Nomura International (Hong Kong) Limited
Daiwa Capital Markets Hong Kong Limited	Phillip Securities (Hong Kong) Limited
DBS Vickers (Hong Kong) Limited	SG Securities (HK) Limited
Deutsche Securities Asia Limited	UBS Securities Hong Kong Limited
Goldman Sachs (Asia) Securities Limited	Yuanta Securities (Hong Kong) Company Limited
Hang Seng Securities Limited	Yue Kun Research Limited

<sup>+</sup> Please visit  $\underline{www.hangsenginvestment.com}$  for the latest list

### LIST OF MARKET MAKERS +

### **HKD Counter**

Bluefin HK Ltd.

BNP Paribas Securities (Asia) Ltd.

**CLSA Limited** 

Commerz Securities Hong Kong Ltd

Deutsche Securities Asia Ltd.

Eclipse Options (HK) Limited

Haitong International Securities Company Limited

IMC Asia Pacific Ltd.

Interactive Brokers Hong Kong Limited

LT Securities Limited

Merrill Lynch Far East Ltd.

Morgan Stanley Hong Kong Securities Ltd.

Optiver Trading Hong Kong Ltd.

Phillip Securities (HK) Ltd.

SG Securities (HK) Ltd.

T G Securities Limited

\_\_\_\_\_

Tibra Trading Hong Kong Ltd.

UBS Securities Hong Kong Ltd.

Yue Kun Research Limited

### **RMB Counter**

BNP Paribas Securities (Asia) Limited Commerz Securities Hong Kong Ltd.

China Merchants Securities (HK) Co., Ltd.

Merrill Lynch Far East Limited

+ Please visit www.hangsenginvestment.com for the latest list

Please read the disclaimer in relation to the H-Share Index in the H-Share ETFs Hong Kong Offering Document. The H-Share ETF has been authorized by the Securities and Futures Commission in Hong Kong ("SFC"). (SFC authorisation is not a recommendation or endorsement of the H-Share ETF nor does it guarantee the commercial merits of the H-Share ETF or its performance. It does not mean the H-Share ETF is suitable for all investors nor is it an endorsement of its suitability for any particular investor or class of investors.) Certain information contained in this factsheet is obtained and prepared from sources which Hang Seng Investment Limited ("HSIM") reasonable believes to be reliable. For information sources shall be for information in a cacurate and complete. This factsheet is for your information and reference only, and does not constitute any offer, solicitation or recommendation to buy or sell Units in the H-Share ETF. Investors should note that investment involves risks and not all investment risks are predictable. Prices of fund units may go up as well as down and past performance information presented is not indicative of future performance. Before making any investment decisions, investors should read the Hong Kong Offering Document of the H-Share ETF including the full text of the risk factors stated therein (such as the arrangement in the event that the H-Share ETF is delisted)) in detail and obtain appropriate professional advice where necessary. This factsheet has not been reviewed by the SFC.