

Monthly Factsheet





HK Dividend ETF

Data as of 29 June, 2018

IMPORTANT:

- The Ping An of China CSI HK Dividend ETF (the "HK Dividend ETF") is an index-tracking exchange traded fund, which seeks to track the performance of the CSI Hong Kong Dividend Index (the "Index"). The return may deviate from that of the Index.
- The HK Dividend ETF is subject to concentration risk as a result of tracking the performance of companies whose operations and business are primarily from a single region (i.e. China and Hong Kong). Changes in political, economic and social conditions in the region could adversely affect the value of investments.
- The Index of HK Dividend ETF has 30 constituent stocks, therefore the ETF is likely to be more volatile than a fund tracking an index with a greater number of constituent stocks.
- There is no guarantee of the repayment of principal. Your investment in the fund may suffer losses.
- Dividend distributions are not guaranteed and are subject to the discretion of the Manager.
- The units of the HK Dividend ETF may trade at a discount or premium to the net asset value of the units, which may go up as well as down.
- Investment involves risks and the HK Dividend ETF may not be suitable for everyone. Investors should read the Prospectus and Product Key Facts Statement carefully for further details including various risk factors and consider their own investment objectives and other circumstances before

Investment Objective

The Ping An of China CSI HK Dividend ETF aims to track the performance of the CSI Hong Kong Dividend Index (the "Index").

About the Index

The CSI Hong Kong Dividend Index is a stock index which seeks to reflect the performance of high yield securities in the Hong Kong market by selecting the 30 securities with high dividend yield, stable dividend payment and good liquidity from the entire universe of securities listed on the SEHK.

Fund Details	
Exchange	Stock Exchange of Hong Kong ("SEHK")
Fund Manager	Ping An of China Asset Management (Hong Kong) Co. Ltd.
Trustee	HSBC Institutional Trust Services (Asia) Limited
Index	CSI Hong Kong Dividend Index
Investment Strategy	Replication
Inception Date	10 Feb 2012
Base Currency	HKD
Dividend Policy	Semi-annually at the discretion of the Manager, usually in June and December
Board Lot Size	100 units
Charges	Usual brokerage commission and levies
Management Fee	0.55% per annum#
Total Net Asset	989,028,298.05
NAV per unit	31.9660
Units Outstanding	30,940,000

^{*} This refers to management fee only. For complete information about fees and charges, please refer to the Prospectus.

÷		
ı		
ı	Cumulative	
н	Camalacive	

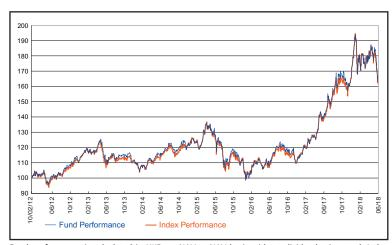
Performance (%)

Cumulative	YTD	1 Month	3 Months	6 Months	Since Inception
Fund (HKD)	1.13%	-7.28%	-4.97%	1.13%	66.94%
Index (HKD)	0.30%	-7.10%	-5.73%	0.30%	65.69%

Calendar Year	2017	2016	2015	2014	2013	2012	2011
Fund (HKD)	48.42%	-1.22%	-7.65%	8.79%	0.10%	11.94%^	NA
Index (HKD)	48.01%	-1.30%	-7.51%	9.42%	-0.01%	19.45%	-14.09%

[^] Since fund inception

Annualized	Since Inception
Fund (HKD)	8.36%
Index (HKD)	8.23%

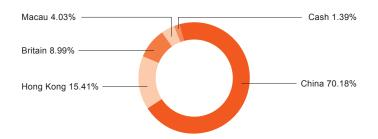


Fund performance is calculated in HKD on NAV-to-NAV basis without dividend reinvested. Index performance is price return.

3070
3070 HK Equity
CSIH1140 Index
3070NAV Index
HK0000098449

Dividend History					
Ex-date	Dividend per unit	Ex-date	Dividend per unit		
29 Jun 2012	HKD0.27	11 Dec 2015	HKD0.52		
14 Dec 2012	HKD0.28	24 Jun 2016	HKD0.21		
28 Jun 2013	HKD0.32	09 Dec 2016	HKD0.52		
13 Dec 2013	HKD0.34	30 Jun 2017	HKD0.25		
27 Jun 2014	HKD0.34	08 Dec 2017	HKD0.50		
12 Dec 2014	HKD0.48	22 Jun 2018	HKD0.38		
26 Jun 2015	HKD0.19				

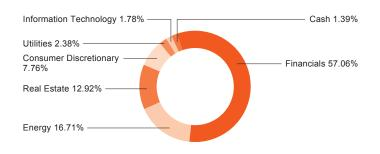
Country Breakdown



Market Makers

BNP Paribas Securities (Asia) Limited
China Merchants Securities (HK) Co., Limited
Haitong International Securities Company Ltd

Sector Breakdown



Top 10 H	oldings	
939.HK	China Construction Bank-H	10.09%
3988.HK	Bank of China Ltd-H	9.65%
883.HK	CNOOC Ltd	9.60%
1398.HK	Ind & Comm Bk of China-H	9.17%
5.HK	HSBC Holdings Plc	8.99%
386.HK	China Petroleum & Chemical-H	7.11%
2388.HK	BOC Hong Kong Holdings Ltd	6.21%
2007.HK	Country Garden Holdings Co	5.84%
3968.HK	China Merchants Bank-H	5.28%
1288.HK	Agricultural Bank of China-H	4.48%

Participating Dealers

ABN AMRO Clearing Hong Kong Limited
Chief Securities Limited
China Merchants Securities (HK) Co., Limited
Citigroup Global Markets Asia Limited
Credit Suisse Securities (Hong Kong) Limited
Goldman Sachs (Asia) Securities Limited
Haitong International Securities Company Ltd
J.P. Morgan Broking (Hong Kong) Limited
Merrill Lynch Far East Limited
Phillip Securities (Hong Kong) Limited
UBS Securities Hong Kong Limited

APing An of China CSI HK Dividend ETF is recognized as one of the eligible collective investment schemes under Capital Investment Entrant Scheme (CIES) in Hong Kong

Ping An of China • HK Investment Specialist

China • HK Investment Specialist



For more information:

- http://asset.pingan.com.hk
- (+852) 3762 9228
- enquiries@pingan.com.hk

Disclaimer: The above fund is authorized by the Securities and Futures Commission of Hong Kong ("SFC"). SFC authorization is not a recommendation or endorsement of a product nor does it guarantee the commercial merits of a fund or its performance. It does not mean the fund is suitable for all investors nor is it an endorsement of its suitability for any particular investor or class of investors. This document is issued by Ping An of China Asset Management (Hong Kong) Co. Limited and has not been reviewed by the SFC. The SFC takes no responsibility for the content of this document and makes no representation as to its accuracy or completeness. Investors should not only base on this document alone to make investment decisions.

Investment involves risks and the fund's unit prices may go down as well as up. Its past performance is not indicative of future performance. Investor should refer to the fund's offering document for further details (including the risk factors and charges), and where necessary seek professional advice before making any investment decision. The investment decision is the investor's. Unless the intermediary has explained to the investor the terms of the fund and has taken into account the investor's financial situation, investment experience and investment objective, the investor should not invest in the fund.

Ping An of China Asset Management (Hong Kong) Co. Ltd. does not accept any liability or responsibility for the information contained in this document or any investment decision or other action you may take in reliance upon the information contained in this document. This document is for your information and reference only, and does not constitute an offer.