BMO Asia USD Investment Grade Bond ETF

3141 HK

IMPORTANT: BMO Asia USD Investment Grade Bond ETF is established under BMO ETF, an umbrella unit trust. Commissions, management fees and expenses all may be associated with this Sub-Fund. It may not be suitable for all investors and investors should not invest based on this marketing material alone. Investors should exercise caution before investing and read the BMO ETF prospectus (available at www.bmo.hk/en) for further details, including product features and risk factors. ETFs are not guaranteed and past performance is not indicative of future performance. Investment involves risks. The value of investments and the income from them can go down as well as up as a result of stock market and currency movements, and investors may not get back the original amount invested.

- BMO Asia USD Investment Grade Bond ETF aims to provide investment results that, before fees and expenses, closely correspond to the performance of the Bloomberg Barclays Asia USD Investment Grade Bond Index. This Sub-Fund primarily invests in fixed rate USD-denominated government-related and corporate investment grade bonds of the Asia ex-Japan region. Such investments involve special risks including interest rate risk, over-the-counter market risk, issuer risk, sovereign debt risk and illiquidity of bonds close to maturity risk.
- Investing in emerging markets involves a greater risk of loss than investing in more developed markets due to, among other factors, greater political, tax, economic, foreign exchange, liquidity and regulatory risks.
- The units of this Sub-Fund may trade at a substantial premium or discount to their NAV.
- This Sub-Fund is subject to tracking error risks due to factors such as fees and expenses, the representative sampling strategy adopted by the manager and the liquidity of the underlying bonds.

FUND DETAILS

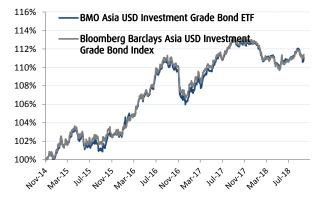
| Manager | BMO Globa | al Asset Management (Asia) Limited |
|-------------------------|-----------|------------------------------------|
| Trustee | | Cititrust Limited |
| Listing Date | | November 13, 2014 |
| Exchange | | Stock Exchange of Hong Kong |
| Index | | Bloomberg Barclays Asia |
| IIIUEX | | USD Investment Grade Bond Index |
| Bloomberg Tick | er | 3141.НК |
| Index Ticker | | BAIGTRUU |
| ISIN | | HK0000221389 |
| Net Asset (HKD |) | 846,186,988 |
| Trading Lot Size | 2 | 200 |
| Ongoing Charge | es | 0.35% |
| Trading Currence | cy 🗌 | HKD |
| Distribution Fre | quency | Quarterly |
| | | |

FUND CHARACTERISTICS

| Number of Securities | 222 |
|--|------|
| Weighted Average Yield to Maturity (%) | 4.33 |
| Weighted Average Duration (yrs) | 4.86 |

Note: The Yield to Maturity (YTM) of a portfolio is the weighted average Yield to Maturity of underlying bonds in gross in the portfolio. Calculations of Yield to Maturity take into account the bond's current market price, par value, coupon interest rate and term to maturity. The figure is not the dividend yield received by the investors. A positive distribution yield does not imply a positive return.

CUMULATIVE RETURNS



INVESTMENT OBJECTIVE

The investment objective of the BMO Asia USD Investment Grade Bond ETF is to provide investment results that, before fees and expenses, closely correspond to the performance of the Bloomberg Barclays Asia USD Investment Grade Bond Index.

BENEFITS FOR INVESTORS

FIRST ETF offering Asia USD bond exposure in Hong Kong, offering investors:

- Exposure to high grade bonds in a cost effective manner while also generating regular income
- Access to a diversified fixed income portfolio comprising more than 200 Asian high quality bond issues
- Stability of the US dollar income
- Low correlation with other asset classes means strong diversification benefits

INDEX INFORMATION

The Index is a market capitalisation weighted index which measures the performance of fixed rate USD denominated government-related and corporate investment grade bonds of the Asia ex-Japan region.

The bonds must have a minimum outstanding amount of USD350 million and be rated at or above Baa3/BBB-/BBB- using the middle rating of Moody's, S&P and Fitch to be included in the Index. The Index may also include non-rated bonds issued by investment grade issuers. The Index is subject to an issuer cap of 4%.

The Index was launched on May 22, 2014 and is denominated in USD. The Index is rebalanced monthly.

PERFORMANCE (Cumulative Returns %)

| | 1 Month | 3 Months | 6 Months | 1 Year | Since Inception* |
|-------|---------|----------|----------|--------|------------------|
| Fund | 0.33% | -0.87% | 0.03% | -1.34% | 10.98% |
| Index | 0.65% | -0.46% | 0.26% | -1.18% | 11.30% |

CALENDAR YEAR RETURNS (%)

| | YTD^ | 2017 | 2016 | 2015 | 2014 [*] |
|-------|--------|-------|-------|-------|-------------------|
| Fund | -1.53% | 5.69% | 4.10% | 2.00% | 0.43% |
| Index | -1.42% | 5.09% | 4.46% | 2.28% | 0.55% |

Note: The computation basis of the performance is based on the calendar year end, NAV-To-NAV, with dividend reinvested. These figures shown represent how much the fund increased or decreased in value during the calendar year. Performance data has been calculated in HKD, including ongoing charges.

^ Performance up to November 30, 2018 * The Fund's inception date was November 7, 2014.

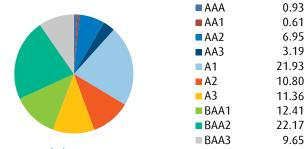


Exchange Traded Funds 交易所買賣基金

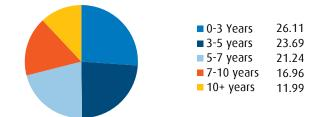
BMO Asia USD Investment Grade Bond ETF

3141 HK

CREDIT RATING (%)



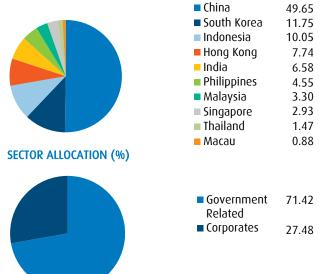
MATURITY (%)



TOP 10 HOLDINGS (%)

| ALIBABA GROUP BABA 3.6 11/28/24 | 1.19 |
|--|------|
| CHINA CINDA FIN CCAMCL 5 5/8 05/14/24 | 1.16 |
| PHILIPPINES(REP) PHILIP 6 3/8 10/23/34 | 1.14 |
| CHINA CONST BANK CCB 3 7/8 05/13/25 | 1.10 |
| CHINA OVERSEAS F CHIOLI 5.95 05/08/24 | 1.08 |
| CNOOC FIN 2013 L CNOOC 3 05/09/23 | 1.06 |
| EXP-IMP BK KOREA EIBKOR 4 3/8 09/15/21 | 1.04 |
| SINOPEC GRP OVER SINOPE 2 1/2 04/28/20 | 1.00 |
| SBSN INDO III INDOIS 4.55 03/29/26 | 1.00 |
| INDONESIA (REP) INDON 6 5/8 02/17/37 | 0.94 |

GEOGRAPHIC ALLOCATION (%)



PARTICIPATING DEALERS

ABN AMRO Clearing Hong Kong Limited BNP Paribas Securities Services China Merchants Securities (HK) Co., Limited Goldman Sachs (Asia) Securities Limited Haitong International Securities Company Limited Macquarie Bank Limited SG Securities (HK) Limited

MARKET MAKERS

Flow Traders Hong Kong Limited

| Excellence gets rewarded | | | |
|--|--|--|--|
| Best Smart Beta Strategy | Asia Asset Management 2018 Best of the Best Awards | | |
| ETF Provider of the Year | BENCHMARK Fund of the Year Awards 2017 Hong Kong | | |
| House Award, Most Innovative ETF | BENCHMARK Fund of the Year Awards 2017 Hong Kong | | |
| Most Innovative ETF Provider (Best-in-Class) | BENCHMARK Fund of the Year Awards 2016 Hong Kong | | |
| ETF Manager of the Year, Hong Kong | Asia Asset Management 2016 Best of the Best Awards | | |
| Best ETF Provider for Hong Kong | The Asset Triple A ETF Awards 2016 | | |
| Best ETF Provider 2016 - Asia | Wealth & Finance 2016 Fund Awards | | |
| Best ETF Provider, Hong Kong – Rising Star | The Asset Triple A ETF Awards 2015 | | |

Disclaimer:



bmogamasiainfo@bmo.com

www.bmo.hk/en

交易所買賣基金

Nothing in this document is, or is intended to be, an offer, advice, or a solicitation to buy or sell any investments, and this document is directed only at persons in those jurisdictions where access to and use of such information is lawful. It is the responsibility of each investor to be aware of and to observe all applicable laws and regulations of any relevant jurisdiction. Investors should seek the advice of professionals, as appropriate, regarding any particular investment. This document is issued by BMO Global Asset Management (Asia) Limited, which is authorised and regulated in Hong Kong by the Securities and Futures Commission (the SFC). This document has not been reviewed by the SFC.



Data as of November 30, 2018